

Novi, MI

Key Findings 2018



Leaders at the Core of Better Communities

The NCS is presented by NRC in collaboration with ICMA

About The NCS

- Community Livability
 - Community Characteristics
 - Governance
 - Participation



Facets of Community Livability

Safety

Mobility

Quality of Community Overall

Economy

Recreation and Wellness

Natural Environment

Built Environment Education and Enrichment

Community Engagement

The NCS & Novi

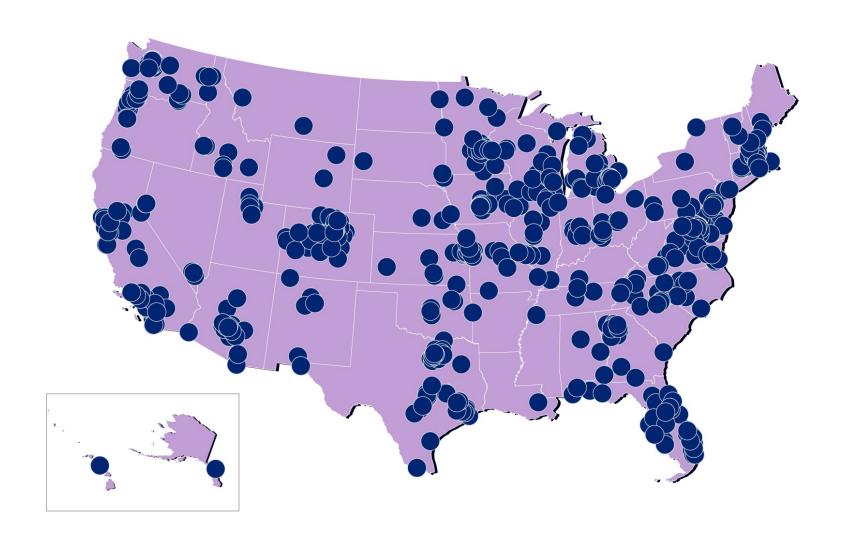
- Participant in The NCS since 2006
 - **2006**, 2008, 2010, 2012, 2014, 2016, 2018
- Random scientific sample of 1,600 households
 - 417 completed surveys; 27% response rate
 - ±5% margin of error

Custom Demographic comparisons

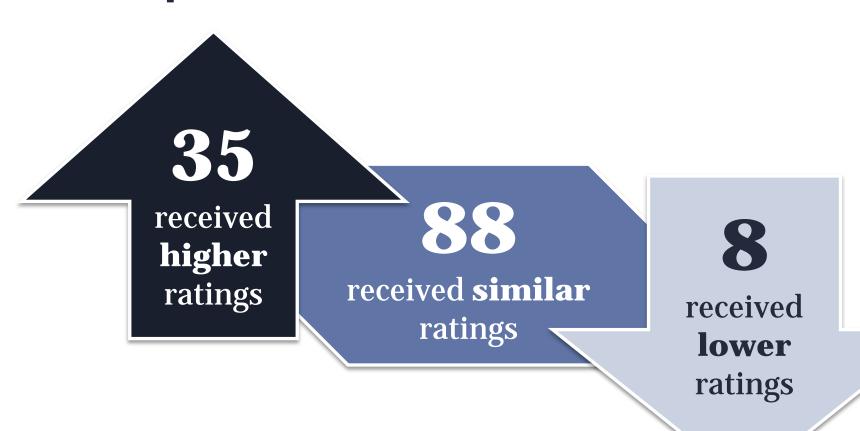
Online options

Presentation


National Benchmark Comparisons



2018 National Benchmark Comparisons



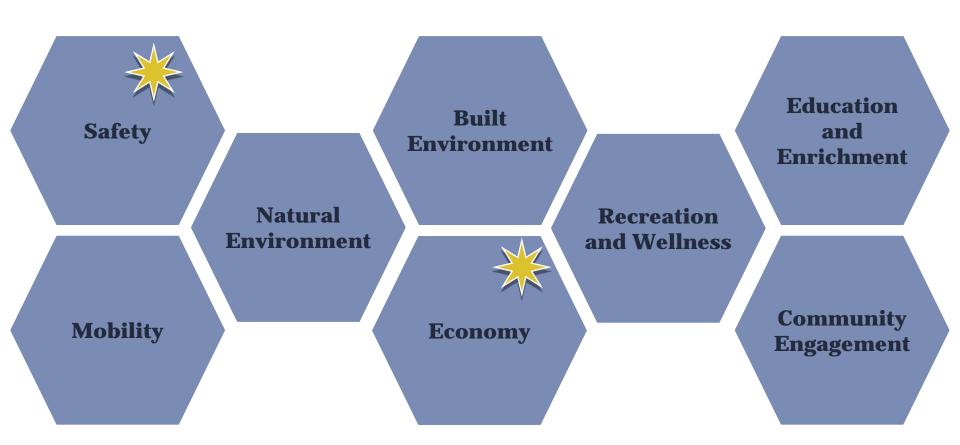
2018 Ratings Compared to 2016



Key Focus Areas

Legend

- Higher than national benchmark
- Similar to national benchmark
- Lower than national benchmark
- * Most important





Novi is a desirable, family-friendly place to live

Exceptional Quality of Life

Quality of life

Overall image

Place to live

Neighborhoods

Place to raise kids

Overall appearance





Quality of Life Trends

Overall appearance
Place to retire

2018

2006

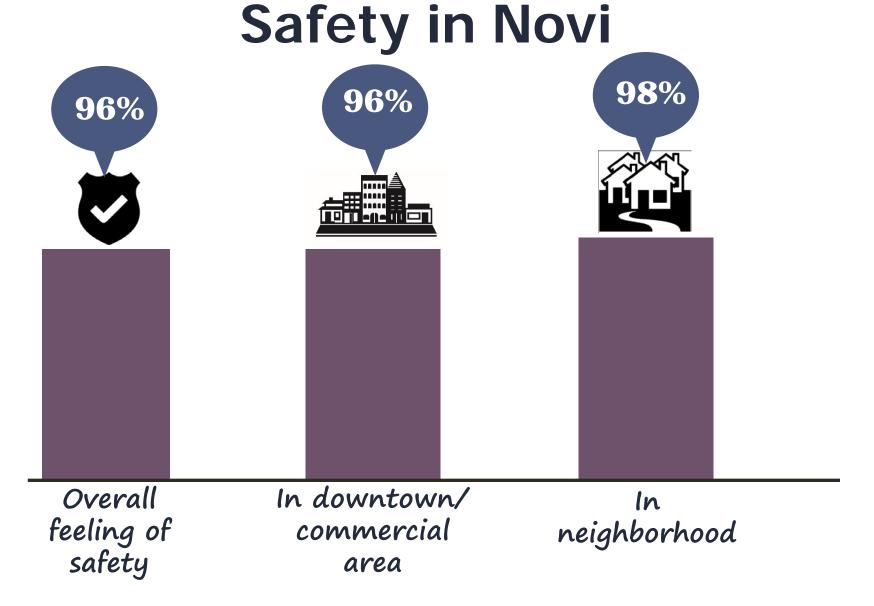
Loyalty to the Community



4in 5

Recommend Novi Remain in Novi





Percent excellent/good or very/ somewhat safe

9 in 1


excellent or good

Fire services
Police services
Ambulance/EMS
Crime prevention
Fire prevention

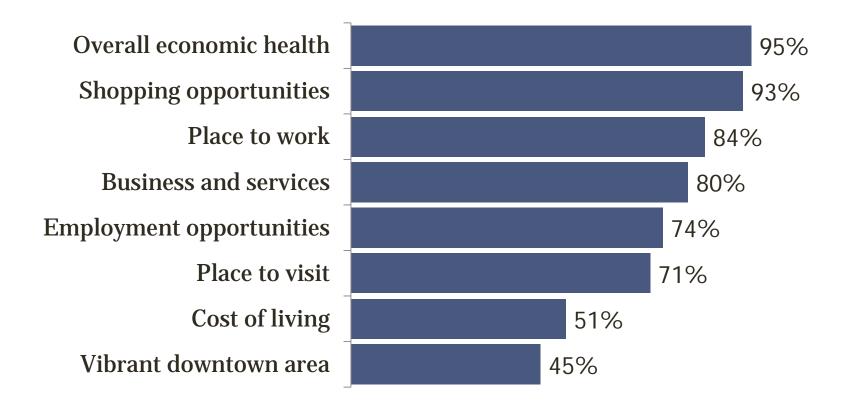




Economy is an asset and a priority



Aspects of Economy



Percent excellent or good

Long-term Trends

Employment opportunities

Place to work

Economic development

Personal economic outlook



Higher

Key Finding #3

Trust in City Government is strong and City services are wellregarded

Government Performance *



Higher than national benchmark

Overall direction

67%



Acting in the best interest of

community

66%

Being honest

69%



Confidence

68%



Treating all residents fairly



74%



Value of services

for taxes paid

66%



Welcoming citizen

involvement

69%





90%

Overall quality of City Services





Higher than benchmark

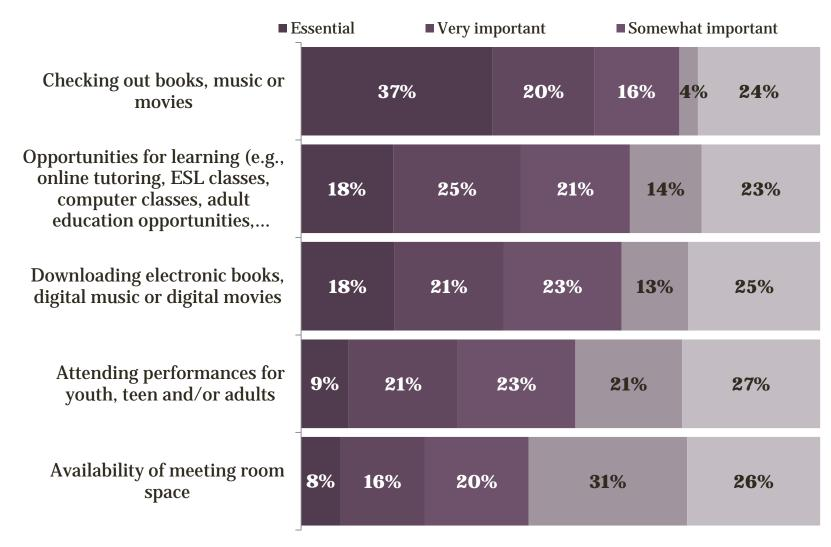
Percent excellent or good

Special Topics

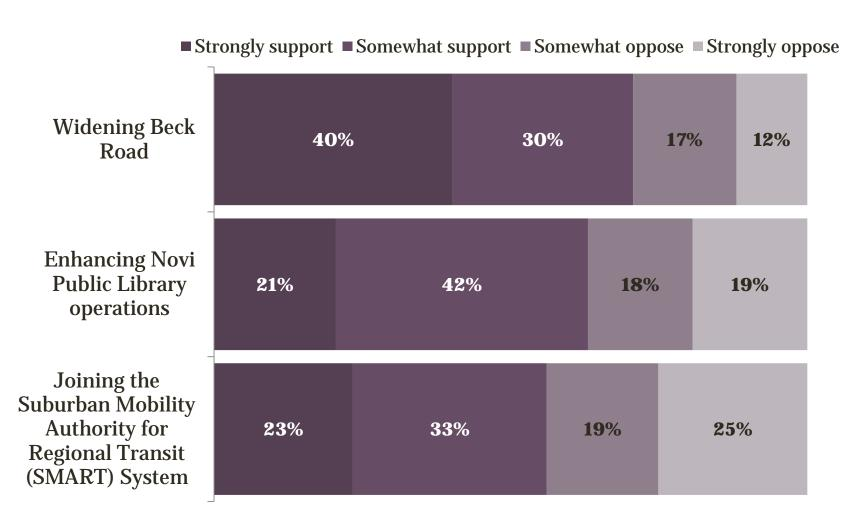
Novi Public Library Features



Novi Public Library Services



Property Tax Increases



Conclusions

- Novi continues to be a highly desirable and family-friendly place to live
- The Economy in Novi is an asset and a continued priority
- Trust in City government is strong, and City services are well-regarded
- Residents seem open to increasing property taxes for mobility and library services

Questions?



Thank you!

National Research Center, Inc.

2955 Valmont Road Suite 300 Boulder, CO 80301 303-444-7863 • nrc@n-r-c.com www.n-r-c.com

