

plantemoran.com

City of Novi Audit Presentation to the City Council

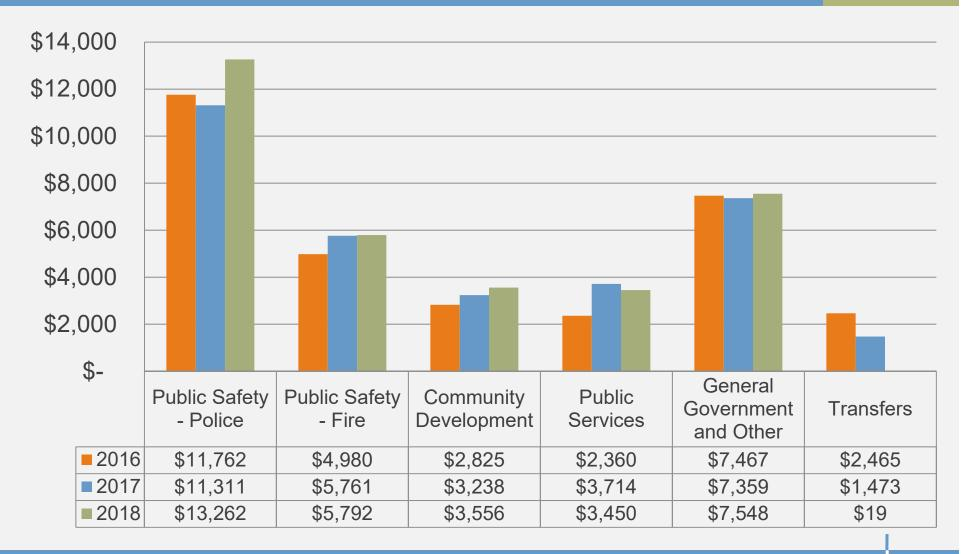
FOR YEAR ENDED JUNE 30, 2018

City of Novi General Fund Revenue Years Ended June 30



	\$35,000	\$33,246		\$32,016		\$32,541	
	\$30,000						
0s)	\$25,000					-	
(Dollars in 000s)	\$20,000						
	\$15,000						
	\$10,000						
	\$5,000						
	\$0						
	ŢŪ	2016		2017		2018	
Transfers In		\$5,340		\$0		\$103	
Interest Income		\$881		\$123		\$365	
Licenses, Permits, and Charges for Services		\$4,992		\$4,555		\$3,916	
Fines and Forfeitures		\$579	\$579 \$482			\$510	
■ Other		\$772		\$758 \$737		\$737	
Property Taxes		\$16,252		\$21,396		\$22,056	
Intergovernmental		\$4,430		\$4,702		\$4,854	

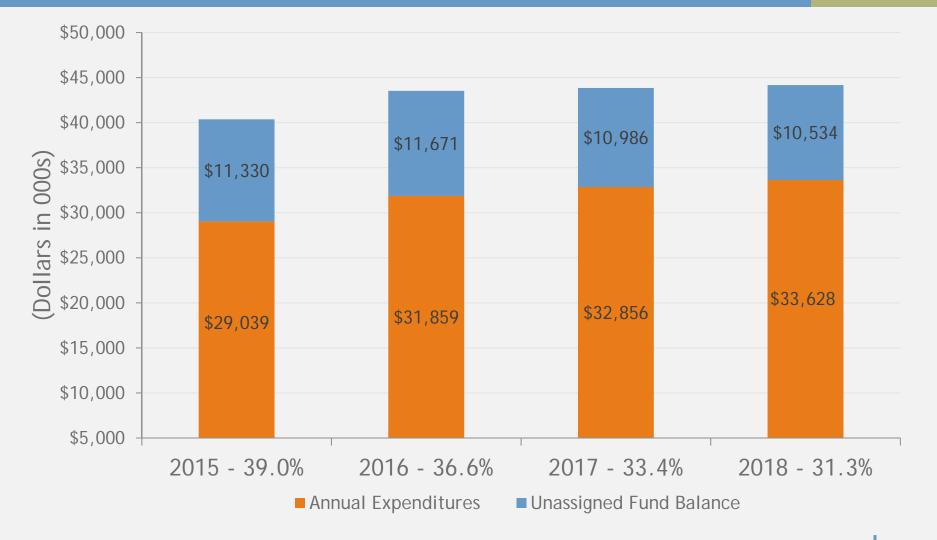
City of Novi Expenditures Trends (Budgetary Basis) Years Ended June 30



plante


moran

City of Novi Comparison of General Fund Balances Years Ended June 30



plante

moran





For more information contact:

Martin Olejnik, Partner (248) 223-3662

Keith Szymanski, Sr. Manager (248) 223-3591