MEMORANDUM

CITY OF	TO: FROM: SUBJECT:	PLANNING COMMISSION MARK SPENCER, AICP, PLANNER Manh Spence PROPOSED BICYCLE PARKING FACILITY REQUIREMENTS ZONING ORDINANCE AMENDMENT
NOVI cityofnovi.org	DATE:	MAY 8, 2013

On February 13, 2013, the Planning Commission held a public hearing and reviewed a proposed Zoning Ordinance amendment to add bicycle parking requirements and bicycle parking area layout standards to Section 2505, Off-Street Parking Requirements. At this meeting, the Planning Commission postponed action on the matter and asked staff and the City Attorney to review and refine the language of the amendment, and to bring it back to the Planning Commission for a recommendation to City Council.

Since that meeting, staff and the City Attorney reviewed and redrafted the bicycle parking amendment as a new stand-alone Section 2526, Bicycle Parking Facility Requirements. The redrafted amendment generally contains the same standards and requirements that were included in the previous proposed amendment. The most significant change is a new Bicycle Parking Space Requirement Table. Instead of including the bicycle parking space requirements with the automobile parking space requirement table in Section 2505, a new shorter table was developed grouping uses that have similar bicycle parking space requirements. The attached Table for Discussing Bicycle Parking Space Requirements highlights the categories used to develop the proposed Bicycle Parking Space Requirement Table included in the proposed amendment. A copy of my February 6, 2013 memo to the Planning Commission that outlines the scope of the proposed amendment is included with this packet.

Since, the proposed amendment is now a new section to the Zoning Ordinance, therefore, another public hearing was scheduled. <u>At this time, the Planning Commission is asked to hold a public hearing on May 15, 2013 and forward a recommendation to the City Council</u>.

If you have any questions or comments on this matter, please feel free to contact Mark Spencer in the Community Development Department at 248-347-0475 or <u>mspencer@cityofnovi.org</u>. Table for Discussing Bicycle Parking Requirements

Category Description for	cle Parking Requirements	Minimum Number of Picycla	
discussion (this column is not proposed for the ordinance)	use	Minimum Number of Bicycle Parking Spaces	
Uses with no regular employees and customers, if any, unlikely to arrive by bicycle	Auto wash (self-service or coin-operated), essential services, one-family residential, two- family residential, mobile home sites, shared elderly housing, and accessory buildings that do not add to the automobile parking requirements	None	
Multiple-family residential dwellings	Multiple-family residential, and housing for elderly (except shared elderly housing)	One (1) covered bicycle parking space for each five (5) dwelling units- four (4) covered spaces minimum	
Schools	K-12 public and private schools	Three (3) spaces per classroom, ten (10) spaces minimum	
Uses where customers, and employees may arrive by bicycle	Retail (except as listed elsewhere in table), personal services, laundromats, restaurants (except fast food), microbreweries, brewpubs, billiard parlors, banks, business offices, industrial, research and development, and warehouses	Five percent (5%) of required automobile spaces, minimum two (2) spaces	
Community drawing uses that have a high potential of patrons arriving by bicycle and employees may arrive by bicycle	Shopping centers, places of assembly (theaters, auditoriums, stadiums, arenas), indoor or outdoor recreation facilities (unless specifically listed), colleges and business schools, and places of worship	Five percent (5%) of required automobile spaces, minimum eight (8) spaces	
Public or quasi-public uses that have a very high potential of patrons, especially families and children, arriving by bicycle -	Community centers, libraries, museums, public swimming pools, private recreation facilities accessory to a residential development, and public parks	Ten percent (10%) of required or provided automobile parking spaces, minimum eight (8) spaces	
Uses where the customers are unlikely to arrive by bicycle, employees may arrive by bicycle and the use is unlikely to exceed 40 employees on the maximum shift	Pet boarding, mini warehouse, mortuary, fueling station, nursery, greenhouse, day care centers, automatic car wash, recreational or motor vehicle sales, recreational or motor vehicle service centers, motels, furniture stores, appliance stores, household equipment repair shops, and showrooms of a plumber, decorator, electrician, or similar trade	Two (2) spaces	
Uses where the customers are unlikely to arrive by bicycles, (except fast food restaurants) employees may arrive by bicycle and the use is unlikely to exceed 80 employees on the maximum shift – If one family bicycles to a fast food restaurants four spaces could be needed	Warehouse, lumber and building material stores with over 75,000 square feet, golf courses, private clubs, banquet halls, fast food restaurants, and hotels	Four (4) spaces	
Uses where customers or guests are unlikely to arrive by bicycle, employees may arrive by bicycle and generalizing a limit on the number of employees is not practical	Medical offices, hospitals, congregate elderly housing, assisted living convalescent care, and nursing homes	One (1) space for each 20 employees on the maximum shift, minimum two (2) spaces	

Table for Discussing Bicycle Parking Requirements

Proposed Bicycle Parking Facility Requirements Zoning Ordinance Amendment

Clean Version

STATE OF MICHIGAN COUNTY OF OAKLAND CITY OF NOVI

ORDINANCE NO. 13- 18 - 262

AN ORDINANCE TO AMEND ORDINANCE NO. 97-18 AS AMENDED, THE CITY OF NOVI ZONING ORDINANCE, AMENDING ARTICLE 25, GENERAL PROVISIONS, ADD NEW SECTION 2526, TO PROVIDE BICYCLE PARKING REQUIREMENTS AND TO PROVIDE BICYCLE PARKING AREA LAYOUT STANDARDS.

THE CITY OF NOVI ORDAINS:

Part I. That Ordinance No. 97-18, the City of Novi Zoning Ordinance, as amended, Article 25, General Provisions, is hereby amended to add a new Section 2526 to read as follows:

Sec. 2526. - Bicycle Parking Facility Requirements.

The bicycle parking requirements of this section are intended to facilitate the use of bicycles as a means of transportation in the City of Novi consistent with the City of Novi Non-Motorized Master Plan, by requiring bicycle parking facilities to be provided for certain uses as specified in this section.

- 1. As used in this section, the following terms have the meanings indicated.
 - a. Bicycle Parking Space. An area meeting the parking space depth and width requirements in subsection 6 immediately adjacent to a bicycle rack that allows for the parking and locking of a bicycle to the rack in a secure manner.
 - b. Bicycle Parking Facility. An area of bicycle parking spaces and related maneuvering lane(s).
 - c. Covered Bicycle Parking Space. A bicycle parking space that is located under a roof, or an overhang or awning adjacent to a wall, or that is located entirely within a building.
 - d. Maneuvering lane. A four (4) feet wide area adjacent to bicycle parking spaces for maneuvering bicycles into a bicycle parking space.
 - e. Public Bicycle Route. A signed bicycle route, a bicycle lane on a public street, a pathway designed to accommodate bicycles, or in the absence of any of those, the closest public street adjacent to a use that may be lawfully used by a bicyclist travelling to or from that use.

2. Bicycle Parking Facilities General Requirements

At the time of erection of any new principal building or new parking lot, the enlargement of any principal building by ten percent (10%) or more of the existing gross floor area, or the enlargement of any automobile parking lot by ten percent (10%) or more of the number of existing parking spaces, a bicycle parking facility shall be required and be provided for as part of site plan review under section 2516 in accordance with the following requirements:

a. Provide the minimum number of bicycle parking spaces by type of use as determined in accordance with the following Bicycle Parking Space Requirement Table. For those uses not specifically mentioned, the requirements for bicycle parking spaces shall be in accord with a use which the approving body considers is similar in type. When the number of required bicycle parking spaces results in a fractional space, any fraction up to and including one-half (1/2) shall be disregarded and fractions over one-half (1/2) shall require one (1) bicycle parking space.

Land Use	Minimum Number of Bicycle Parking Spaces	
Auto wash (self-service or coin- operated), essential services, one-family residential, two-family residential, mobile home sites, shared elderly housing, and accessory buildings that do not add to the automobile parking requirements	None	
Multiple-family residential, and housing for elderly (except shared elderly housing)	One (1) covered bicycle parking space for each five (5) dwelling units- four (4) covered spaces minimum	
K-12 public and private schools	Three (3) spaces per classroom, ten (10) spaces minimum	
Retail (except as listed elsewhere in table), personal services, laundromats, restaurants (except fast food), microbreweries, brewpubs, billiard parlors, banks, business offices,	Five percent (5%) of required automobile spaces, minimum two (2) spaces	

Bicycle Parking Space Requirement Table.

Land Use	Minimum Number of Bicycle Parking Spaces
industrial, research and development, and warehouses	
Shopping centers, places of assembly (theaters, auditoriums, stadiums, arenas), indoor or outdoor recreation facilities (unless specifically listed), colleges and business schools, and places of worship	Five percent (5%) of required automobile spaces, minimum eight (8) spaces
Community centers, libraries, museums, public swimming pools, private recreation facilities accessory to a residential development, and public parks	Ten percent (10%) of required or provided automobile parking spaces, minimum eight (8) spaces
Pet boarding, mini warehouse, mortuary, fueling station, nursery, greenhouse, day care centers, automatic car wash, recreational or motor vehicle sales, recreational or motor vehicle service centers, motels, furniture stores, appliance stores, household equipment repair shops, and showrooms of a plumber, decorator, electrician, or similar trade	Two (2) spaces
Warehouse, lumber and building material stores with over 75,000 square feet, golf courses, private clubs, banquet halls, conference centers, exposition facilities, fast food restaurants, and hotels	Four (4) spaces
Medical offices, hospitals, congregate elderly housing, assisted living convalescent care, and nursing homes	One (1) space for each 20 employees on the maximum shift, minimum two (2) spaces

b. Off-street bicycle parking facilities may be located in any yard subject to meeting the parking setback requirements of Section 2400, the Schedule of Regulations, including the pertaining footnotes. The site plan approval may allow bicycle parking facilities in the required front yard parking setback when the location is between a public bicycle route and the principal building, and no waiver of any landscape requirement in Section 2509 will be required.

- c. Bicycle parking facilities shall be located on the parcel that the bicycle parking serves, and if all non-zoning ordinance City permits and approvals are obtained, may be approved within the road right-of-way adjacent to the principal building(s) in a location that would be similar to the location of street trees, street furniture or pedestrian amenities, and located so pedestrian and bicycle travel on non-motorized facilities in the road right-of-way would not be compromised.
- d. Bicycle parking facilities shall be located along the principal building entrance approach line and be clearly visible and easily accessible from the approach and building entrance being served.
- e. Bicycle parking facilities shall be no greater than 120 feet from the entrance being served or the nearest automobile parking space to that entrance.
- f. When four (4) or more bicycle parking spaces are required for a building with multiple public entrances served by automobile parking, the site plan approval may require the spaces in increments of two (2) to be provided in multiple bicycle parking facilities to serve more than one (1) of those entrances.
- g. Minimum required bicycle parking spaces shall not be replaced by any other use unless and until equal facilities are provided elsewhere.
- 3. Deferrals/Landbanking.

Upon the written request and satisfactory showing by the applicant that complying with the bicycle parking requirements in this section is not necessary to serve actual bicycle parking needs for the proposed use, or in the case of covered spaces, is not practical, the site plan approval for the activity requiring the provision of bicycle parking spaces may allow deferral of actual installation of some of the required bicycle parking facility by including on the site plan an area designated as landbanked bicycle parking facilities(s) for future construction in accordance with the requirements at the time of site plan approval subject to the following requirements:

a. Deferral of actual construction by landbanking shall only be allowed for the number of required spaces in excess of two (2).

b. An area approved for landbanked bicycle parking facilities shall be maintained in compliance with the approved site plan and may not be used for any other purposes.

c. Upon any change in use or occupancy of a site where a landbanked bicycle parking facility has been approved, and no more than once per year, the Community Development Department may conduct a review to determine if installation of a landbanked bicycle parking facility is necessary to serve actual bicycle parking needs at the site. Upon determining such a necessity, the Department shall notify the property owner of the determination and basis for it, and of a time within which the installation is to be completed.

d. A property owner may install some or all of a landbanked bicycle parking facility at any time after providing written notice to the Community Development Department and obtaining all required permits.

4. Automobile Parking Space Reduction Bonus.

When the required number of automobile parking spaces exceeds twenty (20) spaces, the number of required automobile parking spaces may be reduced by one (1) space for every ten (10) uncovered bicycle parking spaces provided and by one (1) space for every five (5) covered bicycle parking spaces provided, up to a maximum of ten percent (10%) of the required automobile parking spaces.

- 5. Covered Bicycle Parking Space Requirement. When the required number of bicycle parking spaces exceeds ten (ten) parking spaces, fifty percent (50%) of the bicycle parking spaces shall be covered bicycle parking spaces.
- Bicycle Parking Facility Layout Standards.
 Bicycle parking area(s) shall be laid out, constructed and maintained in accordance with the following standards and regulations:

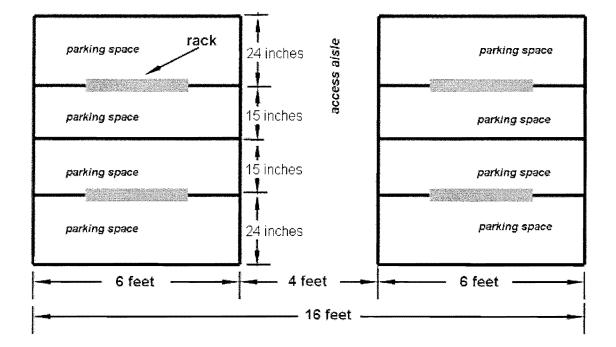
a. Plans for the layout of bicycle parking facilities shall be in accord with the following minimum requirements:

Bicycle Parking	Maneuvering Lane Width	Parking Space depth	Parking Space width	Total Width Of One Tier Of Spaces Plus Maneuvering Lane	Total Width Of Two Tiers Of Spaces Plus Maneuvering Lane
0° (parallel) to 90°	Four (4) feet	Two (2) feet single 2.5 feet double	Six (6) feet	Ten (10) feet	Sixteen (16) feet

- b. All bicycle parking spaces shall be paved and adjacent to a bicycle rack of the inverted "U" design, that is solid, cannot be easily removed with common tools, provides at least two contact points for a bicycle, is at least three (3) feet in height, and permits the locking of a bicycle through the frame and one wheel with a standard U-Lock or cable in an upright position. The rack shall be securely anchored in concrete or asphalt. Alternative installations and designs may be considered if the proposed rack design functions similar to the inverted "U" design.
- c. All bicycle parking facilities shall be accessible from adjacent street(s) and pathway(s) via a paved route that has a minimum width of six (6) feet.
- d. All bicycle parking facilities shall be separated from automobile parking spaces and access aisles by a raised curb, landscape area, sidewalk, or other method that complies with all city ordinances.
- e. Upon the written request of an applicant, the site plan approval for an activity requiring the provision of bicycle parking spaces may allow a waiver or modification of the bicycle parking layout, location, and design requirements in this section, and/or the landscaping requirements ins Section 2509 upon a satisfactory showing by the applicant that an alternative layout, location and design is necessary due to site constraints and will adequately serve the needs of the site to service the bicycling public.

7. Bicycle Parking Lot Layout Illustration.

Bicycle Parking Layout Illustration



PART II.

Severability. Should any section, subdivision, clause, or phrase of this Ordinance be declared by the courts to be invalid, the validity of the Ordinance as a whole, or in part, shall not be affected other than the part invalidated.

PART III.

Savings Clause. The amendment of the Novi Code of Ordinances set forth in this Ordinance does not affect or impair any act done, offense committed, or right accruing, accrued, or acquired or liability, penalty, forfeiture or punishment, pending or incurred prior to the amendment of the Novi Code of Ordinances set forth in this Ordinance.

PART IV.

Repealer. All other Ordinance or parts of Ordinance in conflict herewith are hereby repealed only to the extent necessary to give this Ordinance full force and effect.

PART V.

Effective Date: Publication. Public hearing having been held hereon pursuant to the provisions of Section 103 of Act 110 of the Public Acts of 2006, as amended, the provisions of this Ordinance shall be published within fifteen (15) days of its adoption by publication of a brief notice in a newspaper circulated in the City of Novi stating the date of enactment and effective date, a brief statement as to its regulatory effect and that a complete copy of the Ordinance is available for public purchase, use and inspection at the office of the City Clerk during the hours of 8:00 A.M. to 5:00 P.M., Local Time. The provisions of this Ordinance shall become effective seven (7) days after its publication.

MADE, PASSED, AND ADOPTED BY THE CITY COUNCIL OF THE CITY OF NOVI, OAKLAND COUNTY, MICHIGAN, ON THE ___ DAY OF _____, 2013.

Robert J. GATT, MAYOR

MARYANNE CORNELIUS, CITY CLERK

Ayes: Nays: Abstentions: Absent: Bicycle Parking Ordinance Memo Mark Spencer February 6, 2013

MEMORANDUM



TO:PLANNING COMMISSIONFROM:MARK SPENCER, AICP, PLANNERSUBJECT:BICYCLE PARKING ORDINANCEDATE:FEBRUARY 6, 2013

Mark Jener

The City of Novi promotes bicycling as a healthy, environmentally-friendly way of getting around the City of Novi. The City's recently adopted Non-Motorized Master Plan recognizes the importance of providing bicycle parking to encourage the use of bicycles for transportation. The Plan recommends updating the City's ordinances to include bicycle parking requirements and design standards.

The lack of a secure parking space at their destination keeps many people from using bikes for transportation because leaving the bike unattended, even for short periods, can easily result in damage or theft. When bicycle parking is not secure or convenient, it will not be used. Thus, providing bicycle parking at various destinations encourages people to use their bicycles for transportation. In addition, providing a designated area for bicycle parking can provide a more orderly appearance to a building and it will discourage bicyclists from locking their bikes to unacceptable fixtures, such as trees, sign posts, benches, or railings.

The Planning Staff reviewed several bicycle parking ordinances from other communities and reviewed the recommendations made in the City's Non-Motorized Master Plan. Staff also reviewed the bicycle parking recommendations listed in the Association of Pedestrian and Bicycle Professionals' publication, "Bicycle Parking Guidelines," the Institute of Transportation Engineers' publication, "Promoting Sustainable Transportation Through Site Design," and on the Pedestrian and Bicycle Information Center's web page. Staff then prepared a set of proposed bicycle parking requirements and standards to include in the Zoning Ordinance.

The proposed ordinance changes consider many factors to help the City of Novi ensure that new and reworked developments provide adequate, quality bicycle parking facilities that will encourage more people to bicycle to their destination. The factors considered include the following:

Short-Term and Long-Term Parking: Almost all land uses would be required to
provide bicycle parking spaces that could be used for short-term and long-term
bicycle parking. Since the Non-Motorized Master Plan stated that enclosed
secure long term bicycle parking facilities would work best in Novi at hospitals
and regional shopping centers only and due to the higher cost for this type of

parking spaces, requiring enclosed secure bicycle parking was not proposed at this time.

- Weather Protected: Since covered parking could attract more bicycle users, larger developments would be required to provide 50% of the required bicycle parking spaces as covered bicycle parking. Most likely these spaces would be the preferred parking spaces for long term bicycle parking.
- Visibility and Security: Bicycle parking shall be located along the primary entrance route to the site to be easily spotted and in a location visible from the entrance to discourage theft and vandalism.
- Lighting: Bicycle parking areas shall be weld illuminated to provide theft protection, personal security and accident prevention.
- Avoid Conflict with Pedestrians: The location of bicycle parking shall not block the pedestrian routes and the recommended "Inverted U Shape" bike rack would not include protruding bars or be so low as to be a hazards to pedestrians.
- Avoid Conflict with Automobiles: Bicycle parking and auto parking shall be separated by a landscape area that prevents motor vehicles from damaging parked bicycles and keeps some thieves at a distance from the bicycle parking.
- Bicycle Parking Demand: Published standards, other ordinances and the Non-Motorized Master Plan were consulted to formulate the bicycle parking space requirements. The Non-Motorized Master Plan forecasts 5% of all trips will be by non-motorized means in the future. This number is used as the base. The number of proposed spaces required varies by use, taking into account ootential bicyclists, i.e. shoppers, students, employees, recreation facility users, etc. Uses with a higher potential shall provide a greater number of bicycle parking spaces.

On January 14, 2013, the Walkable Novi Committee members present at their meeting, reviewed the proposed ordinance amendment and made positive comments. At this time, the Planning Commission is asked to hold a public hearing on February 13, 2013 and forward a recommendation to the City Council.

If you have any questions or comments on this matter, please feel free to contact Mark Spencer in the Community Development Department at 248-347-0475 or <u>mspencer@cityofnovi.org</u>.

Excerpt 2010 City of Novi Master Plan for Land Use

Goals, Objectives and Implementation

Objective: Identify long-term funding sources for community infrastructure.

Implementation Strategy: Work with area legislators and other communities to generate support for legislation that would allow communities to use tools such as impact fees, recapture agreements, and adequate public facilities ordinances.

GOAL: Make certain that various land uses have no negative impact, physical or fiscal, on community infrastructure

Objective: Encourage developers to upgrade infrastructure impacted by their developments.

Implementation Strategy: Offer incentives such as density bonuses, streamlined review procedures, or setback allowances, in exchange for needed infrastructure improvements.

Objective: Encourage developments that reduce the number of vehicle trips on local thoroughfares.

Implementation Strategy: Adopt regulations and incentives to promote mixed-use developments.

<u>Implementation Strategy:</u> Utilize access management techniques (e.g. marginal access or frontage roads, rear access roads, shared driveways, etc.) to minimize traffic conflicts and maintain road capacity.

GOAL: Promote interconnectivity between neighborhoods to reduce vehicle trips on main roads

Objective: Educate developers and residents on the benefits of interconnections.

Implementation Strategy: Take advantage of opportunities that are available for interconnecting existing and future residential neighborhoods.

Implementation Strategy: Utilize pre-application meetings to inform the developers on the benefits of interconnection.

GOAL: Interconnect the City's pedestrian and bicycle paths

Objective: Expedite completion of path connections in a prioritized and timely manner.

Implementation Strategy: Adopt the Pedestrian & Bicycle Pathway Phasing Plan.

Implementation Strategy: Seek grant money whenever possible to complete pathways. Implementation Strategy: Continue to enforce the Pathway Master Plan with new developments.

Implementation Strategy: Incorporate pathways into plans for road improvements.

GOAL: Continue to promote active living and healthy lifestyles in the City of Novi and continue to achieve a high level of recognition under the State of Michigan's "Promoting Active Communities Program."

Objective: Continue to strive toward making the City of Novi a more "Bikeable" and a more "Walkable" community.

Implementation Strategy: Work with neighboring communities, other agencies, and organizations to plan and build bicycle and pedestrian facilities that connect residential areas with civic, school, worship, park and retail destinations throughout the City including one or more connections across I-96 and with regional destinations in



neighboring communities.

Implementation Strategy: Plan and build recreational trail facilities that can accommodate bicycles and pedestrians.

Implementation Strategy: Provide recreation trails within all new parks and connect all new parks with recreation trails to the City's pathway and sidewalk system.

Implementation Strategy: Plan and build way-finding signage for bicycle and pedestrian routes.

Implementation Strategy: Establish ordinance requirements to require bicycle and pedestrian connectivity and bicycle parking facilities for new developments.

Implementation Strategy: Establish design standards for bicycle lanes for various road designs and recreation bicycle trails that meet national safety standards.

Implementation Strategy: Review and update if necessary, City design standards for pedestrian facilities to meet national safety and Americans with Disabilities Act (ADA) accessibility standards.

Implementation Strategy: Retrofit existing bicycle and pedestrian facilities to current national safety standards when feasible.

Implementation Strategy: Encourage the retrofitting of existing developments and destinations to provide bicycle and pedestrian access and bicycle parking.

<u>Implementation Strategy</u>: Review, update and develop maintenance requirements for public and private bicycle and pedestrian facilities though the use of maintenance standards and ordinances.

<u>Implementation Strategy</u>: Implement an adopt a trail type program to help maintain City bicycle and pedestrian facilities.

Implementation Strategy: Actively pursue public and private grants to plan, build and/or rebuild bicycle and pedestrian facilities.

<u>Implementation Strategy</u>: Where practical, encourage the Road Commission of Oakland County and the Michigan Department of Transportation to incorporate bicycle and pedestrian facilities with all major road projects.

Implementation Strategy: Implement a trail or route naming program to help obtain funds for the construction and maintenance of bicycle and pedestrian facilities.

<u>Implementation Strategy</u>: Continue to complete sidewalk and pathway gaps throughout the City and accelerate the rate of completion if funding permits.

Objective: Continue to develop public awareness of the City's existing and planned bicycle and pedestrian facilities and their benefits to the citizens of Novi.


Implementation Strategy: Produce maps of pedestrian and bicycle facilities for public distribution.

Implementation Strategy: Promote and organize various types of bicycle and pedestrian events.

Implementation Strategy: Produce a Bicycle and Pedestrian Master Plan with nonmotorized transportation and recreation components.

Implementation Strategy: Develop a program to educate residents and businesses of their responsibilities for sidewalk and pathway maintenance and snow and ice removal.





4.4 Bike Parking

The lack of a secure parking space discourages many people from using their bikes for basic transportation. When sufficient bike parking is not provided, theft becomes a concern and it leads to bikes being locked up to sign post, benches and other street furniture. When bicycles are parked in these spaces, they often disrupt pedestrian flow because the bikes impede the walkway. Bicycles also get impounded by local enforcement when parked in these areas causing an even greater deterrent to bicycle use. Bicycle parking needs to be visible, accessible, plentiful and convenient. If any of these criteria are not met, there is a good chance cyclist will not use the facilities and will park their bike wherever they feel it will be safest.

<u>Definition of a Bicycle Parking Space-</u> A bicycle parking space is an area two feet by six feet or the area occupied by a bicycle when using a bicycle parking device as designed.

<u>Short-Term Bicycle Parking -</u> Short-term bicycle parking is defined as a rack to which the frame and at least one wheel can be secured with a user-provided U-lock or padlock and cable. This type of parking is appropriate for short term parking at locations such as shopping areas, libraries, restaurants and other places where typical parking duration is less than two hours.

Long-Term Bicycle Parking- A long-term bicycle parking space is defined as protecting the entire bicycle and its components from inclement weather and theft or vandalism. It is to be located where it will serve the needs of cyclist who need to leave their bicycles unattended for extended periods of time, such as employees, tenants or residents.

Uncovered Bicycle Racks

Uncovered Bicycle Racks are the primary bike parking approach for areas where people are expected to park their bikes for only a few hours.

Design-Generally, bicycle racks of the inverted "U" design are considered the best models. Alternative designs may be considered for special situations, although they should function similar to the inverted "U" design, providing at least two contact points for a bicycle and be a shape and size that would permit locking of a bicycle through the frame and one wheel with a standard U-Lock or cable.



Location- Bicycle racks should be located on every city block where there is retail within a commercial district. The hoops should be placed on a hard surface with ample lighting and high visibility (e.g. in front of a store window) to discourage theft and vandalism. Racks should be placed to avoid conflicts with pedestrians, usually installed near the curb and away from building entrances and crosswalks. When racks are installed in public spaces there needs to be at least 5 feet of clear sidewalk space in order to allow for pedestrian flow.

Covered Bicycle Parking

Covered Bike Parking is desirable for both long-term and short-term bicycle storage. Basic bicycle racks should be placed under an overhang whenever possible, and specific covered bicycle parking should be created when needed. Covered Bicycle Parking should be available in areas where bikes are kept for an extended period of time, such as apartment buildings or at large commercial centers where employees and customers will utilize the covered spaces.

Design- The covering for bicycle parking will vary depending on the location. In addition to a roof, complete or partial side enclosures should be provided to minimize exposure to windblown rain and snow. The design of the racks is the same as for the basic uncovered bicycle hoops. When creating covered parking, there is also the opportunity to incorporate a green roof or solar panels into the rooftop to add to the functionality of the structure.



Location- Covered Bike Parking should be incorporated whenever there is opportunity to do so. Long-term covered bike parking should be located within 400 feet of the building it is intended to serve. Centralized locations further than 400 feet are also acceptable.

Enclosed and Secured Bicycle Parking

Enclosed and Secured Bicycle Parking is best for areas where bikes are kept for extended periods of time, such as apartment buildings and near places of employment. These types of facilities are usually placed within existing parking structures and come with extra bicycle parking amenities.

Design- Enclosed and Secured Bicycle Parking generally consists of an enclosed room or fenced offarea where access is controlled through a doorway. The configuration of the bike racks will vary based on the space, but in general they are designed to maximize the number of bicycles that may be fit in the space. Double tier bike racks and hanging bike racks are used to provide the majority of the bike storage. A few standard inverted "U' hoops should be provided and reserved for atypical bicycle designs that may not be accommodated by the other racks.

When bike racks are located within a parking decks there should be a safe means of egress to the parking area. If bicycles must access the space via a gate controlled access point, care should be taken to minimize conflicts with the gate arm. The gate arm should be shortened to allow a 4' wide pathway for bicycles. The end of the gate arm should be rounded and covered with foam. The pathway for bicycles should be clearly marked on the pavement. This pathway should be 3' wide and be located at least one foot from the end of the gate. Users of enclosed secured bike parking that is accessed via gate control should be provided instruction on how to safely navigate around the gate.

Access Control- Is by identification badge reader and for a specific location only.

Location- Generally within parking decks, but individual facilities may be established.

Amenities- Will vary by site. Ideally these include compressed air, lockers, a bench and a vending machine that dispenses basic bicycle supplies such as tubes and repair kits.

User Costs- Generally \$60 to \$80 per year rental plus \$20 account set-up fee.

In Novi, Enclosed and Secured Bicycle Parking would work best at areas with high concentrations of people, such as at Hospitals or Regional Shopping Centers where the facilities are targeted toward employees.

February 28, 2011

Bike Station

Bike Stations are premium secured bike parking and maintenance facilities intended for transit stations located in high density areas. They are intended primarily to serve transit riders who will disembark and then retrieve their bike and continue onto their final destination. They will also serve as a centralized bike parking solution for bicyclists who are not using the transit station but whose final destination is near the bike station. The bike station has an attendant that assist with the bicycle storage and the day-to-day operations of the facility.

Amount of Parking- Based on the expected number of transit users and a survey of potential users.

Design- The bike parking and maintenance areas are restricted to bike station employees only.

Access Control- The bike station is opened and attended while the transit station is open.

Location- Generally within parking decks.

Amenities- Compressed air, lockers, benches, changing room, showers and bicycle repair shop. The changing room and showers may be omitted if most of the users are expected to arrive via transit.

User Costs- Generally \$60 to \$80 per year rental plus \$20 account set-up fee or an hourly charge for parking. Repair cost at market rate.

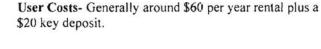
At this point the City of Novi does not have the density to support a Bike Station in the City.

Bike Lockers

Bike Lockers are individual premium bike parking solution intended for remote and lower density areas where enclosed and secured bike parking is not available or feasible. Given the cost, appearance and space requirements of bike lockers they are only appropriate for limited locations.

Design- There is substantial variability in the designs of the bike lockers. Typically, individual bike lockers have an interior diagonal divider and doors on either end such that they may accommodate two bicycles. Bike Lockers may be arranged in row, in a circular pattern and stacked.

Access Control- Typically via a key.





On-Street Bicycle Parking

On-Street Bicycle Parking consists of movable bike racks that take the place of on-street motor vehicle parking. These racks are temporary and can be experimented with and moved as needed. They can also be used on a seasonal basis and can be removed during the winter. **Design-** On-Street Bicycle Parking Racks are the size of a standard vehicle parking space and hold about 12 bicycles. These Racks are bolted into the pavement and can be removed when needed.

Location- These racks should be placed in active areas where it is difficult to accommodate sidewalk bicycle parking due to the competing demand for café tables and pedestrian walking space within the sidewalk area. Urban public spaces where there is on-street parking, such as Main Street would be a good location to test these facilities once non-motorized facilities are provided to this area.

Bicycle Parking Requirements

Currently the City of Novi does not have any bicycle parking requirements in the City Code. The code should be revised and updated as necessary to address the following issues:

- Require a minimum of 4 bicycle parking spaces at each commercial development or multi-family dwelling.
- For each multi-family dwelling require half of the bicycle parking spaces to be covered if the site is required to have 16 or more spaces based on the existing code description.
- Incentives should be provided to commercial and multi-family dwellings for providing covered and secured bicycle parking (e.g. reduction of vehicular parking and/or density bonus could be offered).
- Incentives should be provided to commercial and multi-family dwellings for providing covered bicycle parking over uncovered bicycle parking when not required to by code (e.g. reduction of vehicular parking and/or density bonus could be offered).
- Explore the idea of required bicycle parking facilities being credited toward provision of motor vehicle parking. Each ten required bicycle parking spaces, or fraction thereof, may be substituted for one code required motor vehicle parking space.
- Provide or reference graphical design guidelines with information on the specifics of bicycle rack design and placement. The Association of Pedestrian and Bicycle Professionals recently published the 2nd Edition of Bicycle Parking Guidelines; these serve as a good model or may be referenced. The report may be found at http://www.apbp.org/resource/resmgr/publications/bicycle_parking_guidelines.pdf
- Require hoops on every block with retail in a downtown/commercial zone.

Policy Recommendations for Bicycle Parking:

Within One Year:

Update the City code to include bicycle parking requirements and design standards.

Within Three Years:

Implement the bicycle parking requirements and design standards.

Bicycle Parking Guidelines Adopted by the Association of Pedestrian and Bicycle Professionals

BICYCLE PARKING





A set of recommendations from the Association of Pedestrian and Bicycle Professionals [apbp]



"I would ride to work if there was a safe place to lock my bike."

INTRODUCTION

The lack of a secure parking space keeps many people from using their bikes for basic transportation. Leaving a bicycle unattended, even for short periods, can easily result in damage or theft. Finding a bike rack that doesn't work or isn't conveniently located makes for a frustrating experience.

The purpose of this document is to assist with the selection and placement of appropriate bicycle racks for shortterm parking. Four major components will be discussed.

- 1. The rack element. This device supports the bicycle.
- The rack. It is important to understand how bikes interact with each other when rack elements are assembled together.
- 3. Combining of multiple racks into a bicycle parking lot.
- Locating the rack, and the relationship of the rack to the building entrance it serves and the cyclists' approach to that entrance.

The discussion will focus on outdoor installations. The racks are intended to accommodate conventional, upright, single-rider bicycles. It is assumed the cyclist will use a solid, U-shaped lock, or a cable lock, or a combination of the two.

The appp Task Force that developed this guide is also developing recommendations for other important bicycle parking-related issues including:



- Assessing the appropriate number of bicycle parking spaces for different buildings and land uses, including the use of bicycle parking ordinances.
- Long-term bicycle storage facilities such as lockers and bicycle parking garages.
- Indoor bicycle parking and the carriage of bicycles in transit vehicles.

1. THE RACK ELEMENT

Definition: the rack element is the part of the bike rack that supports one bicycle.

The rack element should:

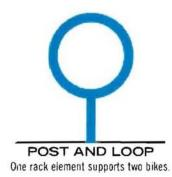
- Support the bicycle upright by its frame in two places
- Prevent the wheel of the bicycle from tipping over
- Enable the frame and one or both wheels to be secured
- Support bicycles without a diamond-shaped frame with a horizontal top tube (e.g. a mixte frame)
- Allow front-in parking: a U-lock should be able to lock the front wheel and the down tube of an upright bicycle
- Allow back-in parking: a U-lock should be able to lock the rear wheel and seat tube of the bicycle


Comb, toast, schoolyard, and other wheelbending racks that provide no support for the bicycle frame are NOT recommended.

The rack element should resist being cut or detached using common hand tools, especially those that can be concealed in a backpack. Such tools include bolt cutters, pipe cutters, wrenches, and pry bars.



One rack element supports two bikes.






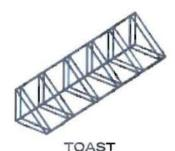
WAVE One rack element is a vertical segment of the rack.



One rack element supports two bikes.



One rack element is a vertical segment of the rack.



One rack element holds one wheel of a bike.



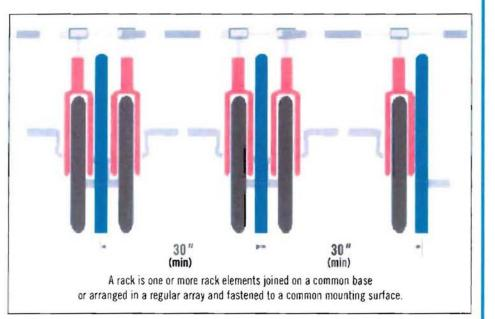
www.apbp.org

2

2. THE RACK

Definition: a rack is one or more rack elements joined on any common base or arranged in a regular array and fastened to a common mounting surface.

The rack should consist of a grouping of rack element. The rack elements may be attached to a single frame or remain single elements mounted within close proximity to each other. The rack elements should not be easily detachable from the rack frame or easily removed from the mounting surface. The rack should be anchored so that it cannot be stolen with the bikes attached-vanda resistant fasteners can



be used to anchor a rack in the ground. An exception is a rack that is so large and heavy that it cannot be easily moved or lifted with the bicycles attached.

The rack should provide easy, independent bike access. Inverted "U" rack elements mounted in a row should be placed on 30" centers. This allows enough room for two bicycles to be secured to each rack element. Normally, the handlebar and seat heights will allow two bicycles to line up side-by-side if one of them is reversed. When there is a conflict, the bikes can be placed slightly offset from one another as shown. If the elements are placed too close together, it becomes difficult to attach two bikes to the



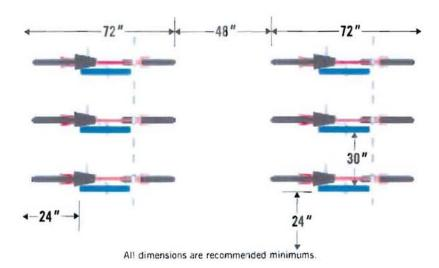
same element. If it is too inconvenient and time consuming to squeeze the bikes into the space and attach a lock, cyclists will look for an alternative place to park or use one rack element per bike and reduce the projected parking capacity by 50 percent.

Wave style racks are not recommended. Bicyclists commonly use a "wave" rack as if it were a single inverted "U." This limits the actual capacity of the rack to two bikes regardless of the potential or stated capacity. Bicycles parked perpendicular to a wave rack (as intended by the manufacturer) are not supported in two places and are more likely to fall over in the rack. The advertised capacity of a wave rack is usually much higher than the practical capacity.

An empty rack should not create a tripping hazard for visually impaired individuals.

3. THE RACK AREA

Definition: the rack area is a bicycle parking lot where racks are separated by aisles.



A rack area or "bicycle parking lot" is an area where more than one rack is installed. Aisles separate the racks. The aisle is measured from tip to tip of bike tires across the space between racks. The minimum separation between aisles should be 48 inches. This provides enough space for one person to walk one bike. In high traffic areas where many users park or retrieve bikes at the same time, such as a college classroom, the recommended minimum aisle width is 72 inches.

The rack area is a bicycle parking lot where racks are separated by aisles.

72 inches (six feet) of depth should be allowed for each row of parked bicycles. Conventional upright bicycles are just less than 72 inches long and can easily be accommodated in that space. Some rack types will allow the racks to be mounted closer to the wall. This will not change the space required by the bicycles or the aisles.

Large rack areas with a high turnover rate should have more than one entrance. This will help facilitate the arriving and departing of cyclists and pedestrians.

If possible, the rack area should be protected from the elements. Racks along building walls can be sheltered by an awning. Even though cyclists are exposed to sun, rain, and snow while en route, covering the rack area keeps the cyclist more comfortable while parking, locking the bike, and loading or unloading cargo. An awning will also help keep the bicycle dry, especially the saddle.

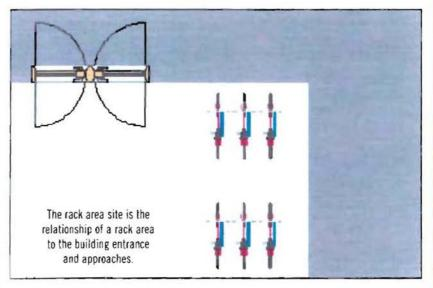


4. THE RACK AREA SITE

Definition: the rack area site is the relationship of the rack area to a building entrance and approach.

The location of a rack area in relationship to the building it serves is very important. The best location for a rack area is immediately adjacent to the entrance it serves. Racks should not be placed so that they block the entrance or inhibit pedestrian flow in or out of the building. Racks that are far from the entrance, hard to find, or perceived to be vulnerable to vandalism will not be used by most cyclists.

It is important to understand the transition a cyclist makes from vehicle to pedestrian. The cyclist



approaches the building mounted on the bicycle. At some point, the cyclist stops, dismounts, and walks the bike to a rack. The bicycle is attached to the rack and any cargo is removed. The cyclist now



walks into the building carrying the cargo. Adequate space must be provided to allow for this transition.

The rack area should be located along a major building approach line and clearly visible from the approach. The rack area should be no more than a 30-second walk (120 feet) from the entrance it serves and should preferably be with n 50 feet.

A rack area should be as close or closer than the nearest car parking space. A rack area should be clearly visible from the entrance it serves. A rack area should be provided near each actively used entrance. In general, multiple buildings should not be served with a combined, distant rack area. It is preferred to place smaller rack areas in locations that are more convenient.

5. CREATIVE DESIGNS



The recommended practices above are not intended to stifle creativity. There are many creative, threedimensional bicycle parking racks that work very well. Whether the rack is a type of "hanger", "helix" or another



configuration, the critical issue is that the rack element supports the bike in two places and allows the bicycle to be securely locked.

Creative designs should carefully balance form with function. For example, the distinctive "croquet

set" rack shown here likely has a smaller effective capacity than might be immediately apparent because one or more of the rack elements is not accessible. Similarly, the "hanger" racks shown below must be carefully manufactured and maintained to prevent weaknesses at the joints of the hanger and rack—such weakness might compromise the security of bicycles locked to the rack. In addition, the "coat hanger" elements should be spaced at least 30" apart.

CONCLUSION

More information about bicycle parking is available from a wide variety of sources. Visit www.bicyclinginfo.org to access many of those sources, and to find a list of bicycle parking manufacturers.

More information about the Association of Pedestrian and Bicycle Professionals is available at www.apbp.org.



www.apbp.org