

### MEMORANDUM

To:

Honorable Mayor and City Council Members

Clay Pearson, City Manager

Pam Antil, Assistant City Manager

From:

Kathy Smith-Roy

Cc:

Leadership Group, Finance/Treasury Staff

Subject:

Audit Presentation - Summary of Information Provided

Date:

November 2, 2007

Attached are the following reports relating to the fiscal year ended June 30, 2007:

- Comprehensive Annual Financial Report (CAFR)
- Management Letter from Plante & Moran, PLLC
- Federal Awards Supplemental Information Report (also known as Single Audit Report for grants)
- Audit Presentation Graphs from Plante & Moran, PLLC

The City of Novi received for the ninth time the Government Finance Officers Association (GFOA) award for the Certificate of Excellence in Financial Reporting for its comprehensive annual financial report for the fiscal year ended June 30, 2006. The application for this award for the report for the year ended June 30, 2007 is being submitted. Since the City received greater than \$500,000 in federal grant funds, the City was also required to have a Single Audit, through its auditors, Plante & Moran, PLLC.

### Elements of the Reporting Model

The financial section of the report now includes:

- Management's Discussion and Analysis (pages 3-10), which provides a narrative overview of the City's financial activities for the fiscal year.
- The Statement of Net Assets and Statement of Activities (pages 11-13) are statements presented on a basis similar to private-sector business reporting and provide a longer-term perspective on the City's finances by including such items as capital assets, infrastructure (i.e. roads, drains, etc.), and long-term debt (i.e. bonds payable). This format primarily distinguishes between activities of the general government and business-type activities.

 The "traditional" financial statements are presented in a revised format, but have not changed in content (page 14, with the reconciliation between page 11 and 14 presented on page 15).

### What's new?

The audit document procedures, and communications of internal control deficiencies as a result of changes in auditing standards. The auditors indicated in the Management Letter, that they "...became aware of no material weaknesses to report to you."

The Management Letter further includes information regarding additional auditing requirements for next year, which focuses on a deeper understanding of internal controls.

As a result of the transfer to the Ice Arena fund, the fund is no longer in a deficit. Therefore, no resolution to be filed with the State will be required by City Council.

### Financial Highlights

- > The City received a "clean opinion" (page 1 of CAFR) on its financial statement audit.
- The City's general fund unreserved and undesignated fund balance of \$7,578,862 remains strong, at 22% of budgeted annual expenditures. The reserved fund balance for construction code fees of \$1,037,182 is higher than anticipated as a result of certain fees being deposited sooner than anticipated (in the 2006-7 fiscal year, rather than the 2007-8 fiscal year). The City Council designated \$2,998,733 towards the 2007-8 budget year primarily for infrastructure improvements and reduction of liabilities. For a comparison of the actual results to the estimated results, please see the attached schedule.
- As a result of the continuing growth in the City, services have been maintainedeven enhanced – and the millage rate continues to be one of the lowest in Oakland County.
- The City maintains 2,994 individual accounts and over 75 funds which require separate financial statements to be produced throughout the year, and then they are combined for audit and year-end financial reporting purposes.
- ➤ The Capital Assets schedule (page 38-40 of the CAFR) includes all land, buildings and equipment as well as infrastructure (roads, drains, bridges, etc.) The information includes assets acquired since 1980.

Marina Neumaier did a great job in preparing the report, compiling the audit work papers, and making the City compliant with all of the new reporting requirements. We also want to recognize the Plante & Moran audit team for their contributions by way of interpretation of recent guidelines and document review.

If you have any questions or need any additional information, please let me know. Thanks.

City of Novi - Gen Estimated during 200						
	Budget			Actual		
<u>Fund Balance</u> Beginning Fund Balance, July 1, 2006  Estimated 2006-2007	\$	10,513,370		\$	10,513,370	
Revenue \$ 31,074,922 Expenditures (32,662,534)		(1,587,612)	\$ 31,798,431 (30,697,024)		1,101,407	
Projected Fund Balance June 30, 2007		8,925,758			11,614,777	
2006-2007 Roll-over Budget Items (not completed Designate to DPW Vehicle & Equipment Acquisiti Appropriate to 2007-2008*	,	lune 30, 2007) (189,695) (2,998,733)			(591,465) (189,695) (2,998,733)	
Estimated 2007-8 General Fund - Fund Balance**	\$	5,737,330		\$	7,834,884	
Reserve For Construction Code Fees		(601,600)			(1,034,182)	
Total Estimated General Fund - Fund Balance	\$	5,135,730		\$	6,800,702	

Analysis of Difference between Estimated and Actual							
	Buc	lget Estimate		<u>Actual</u>		<u>Difference</u>	
Construction Code Activity Interest Earnings Personal Services Expenditures Miscellaneous other differences	\$	601,600 1,290,000 24,489,584	\$	1,034,182 1,659,682 23,724,189	\$	432,582 a 369,682 b 765,395 c 97,313	
					\$	1,664,972	

1,664,972

- a The permit fees were greater than anticipated, do to timing difference (received in 2006-7, anticipated in 2007-8)

Difference in performance (approximately 5% better than anticipated)

 b The interest rate reduction were less frequent, and less aggressive then experts predicted.
 c This represents the differences for all departments is primarily due to staff turnover/vacancies, but also includes differences in estimates for insurance and other benefits.

## City of Novi Audit Presentation For Year Ended June 30, 2007















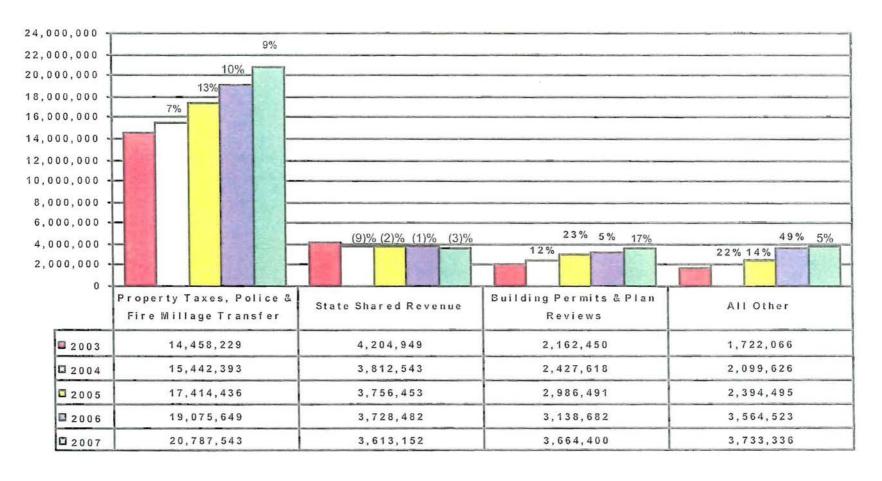
Presented by:

Joe Heffernan Kathy Kercorian

plante moran

City of Novi

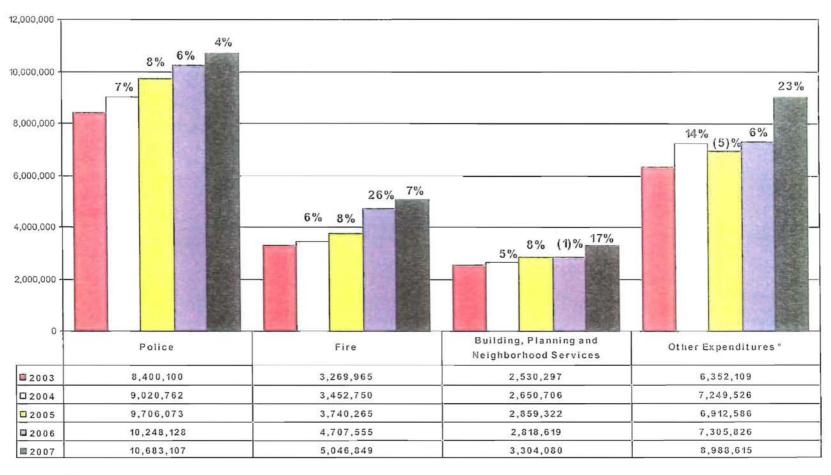
General Fund Revenue Trends (With % Change) Years Ended June 30, 2003 Through 2007





# City of Novi

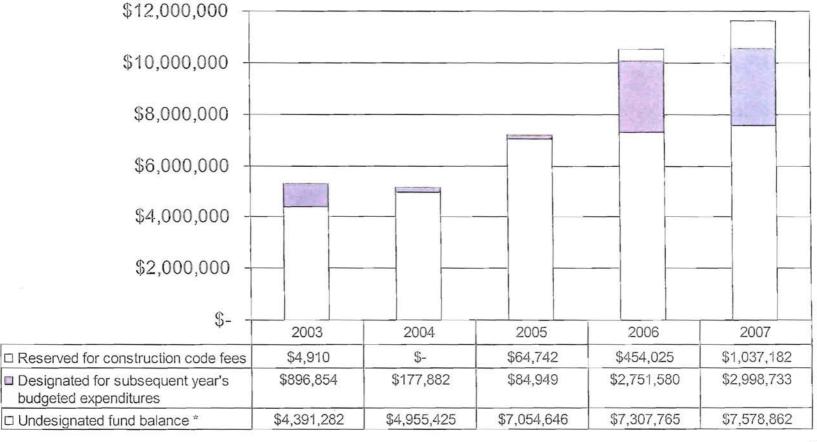
## General Fund Expenditure Trends (With % Change) Years Ended June 30, 2003 Through 2007



<sup>\*</sup> Excludes operating transfers



City of Novi General Fund Fund Balance Years Ended June 30, 2003 Through 2007



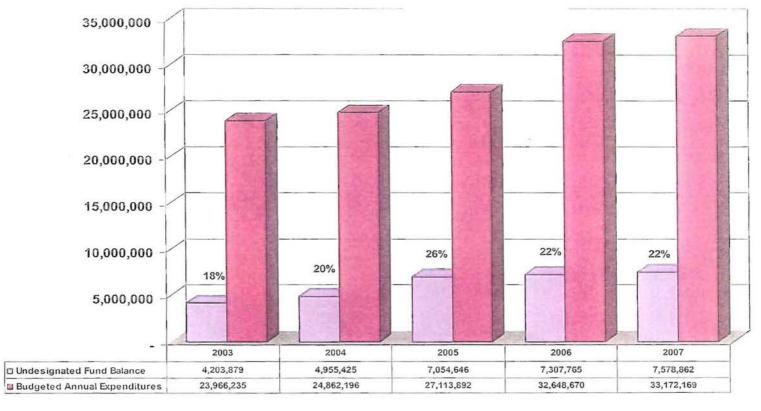
<sup>\*</sup> Included within this amount is \$189,695 designated for capital purchases.

## City of Novi

General Fund

Undesignated Fund Balance as a Percentage of Budgeted Annual Expenditures

Years ended June 30, 2003 through 2007





## City of Novi

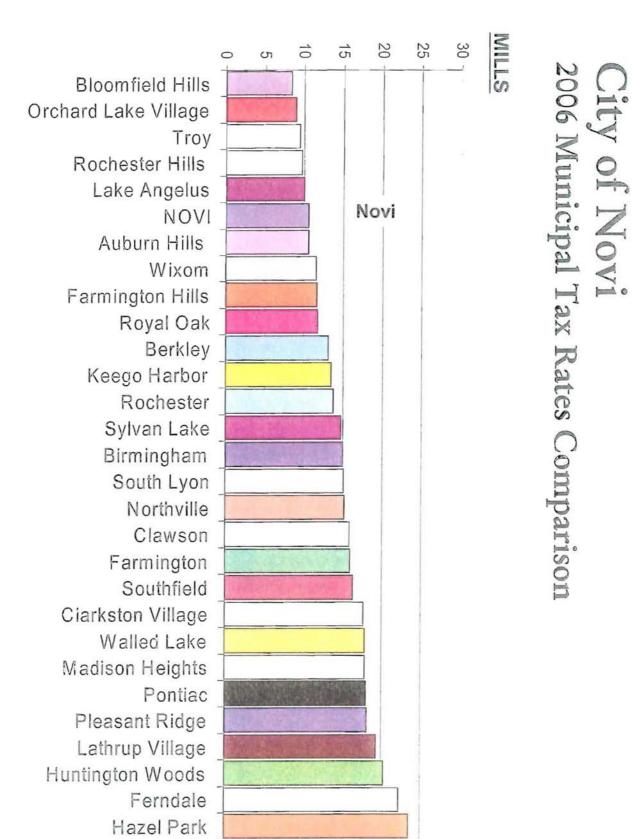
Water and Sewer Fund Operations Years Ended June 30, 2003 Through 2007 (in thousands)



### \*Excludes depreciation

The balance of "net assets" should not be taken as a reflection of the Water and Sewer Fund's liquidity. Instead, liquidity is better judged on the basis of the difference between current assets and current liabilities — "working capital". For the year ended June 30, 2007 working capital in the Water & Sewer Fund increased by approximately \$2.3 million from the prior fiscal year.





1

E

2

-

E

No.

10

E

1

E

E.

1

plante

Oak Park

## Thank You!

For more information contact:

Joe Heffernan 810.766.6005 Joe.Heffernan@plantemoran.com

Kathy Kercorian 248.223.3353 Kathy.Kercorian@plantemoran.com

plantemoran.com





